

ECO-Sure® (2e)

Innovation, Quality and Expertise for Gas Detection.

The Eco-Sure® (2e) is a high quality, cost effective 2-electrode electromechanical cell designed for the detection of carbon monoxide in a range of applications but particularly for domestic carbon monoxide detection and industrial fire detection applications. The Eco-Sure (2e) is a recognised component under UL2075.

Operating Performance

| Operating Principle | 2-electrode electrochemical | |
|-----------------------------------|--------------------------------|--|
| Gas Detected | Carbon Monoxide | |
| Measurement Range | 0-500 ppm | |
| Maximum Overload ² | 1000 ppm | |
| Expected Operating Life* | >6 years in normal use from | |
| | date of manufacture | |
| Output Signal | 0.045 <u>+</u> 0.015μA per ppm | |
| Temperature Range* | Continuous: -10°C to +50°C | |
| | Intermittent: -20°C to +50°C | |
| Pressure Range* | 1 atm <u>+</u> 10% | |
| Humidity Range* (non-condensing) | Continuous: 15 - 90% | |
| | Intermittent: 0 - 99% | |
| Response Time (T ⁵ 90) | <50 seconds over complete | |
| | temperature range | |
| Baseline Offset (clean air) | <-2 to 4 ppm equivalent | |
| Zero Shift* (-10°C to +50°C) | < <u>+</u> 10 ppm | |
| Long Term Output Drift | <5% per annum | |
| Repeatability | < <u>+</u> 5% | |
| Linearity | Linearity < <u>+</u> 5% | |
| Recommended Load Resistor | 5Ω | |
| Bias Voltage | Not required | |

Intrinsic Safety Data*

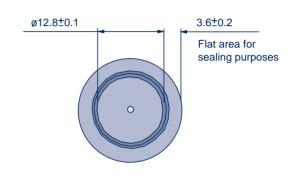
| Maximum at 1000ppm | 0.1mA |
|---------------------|-------|
| Maximum o/c Voltage | 1.3V |
| Maximum s/c Current | <1.0A |

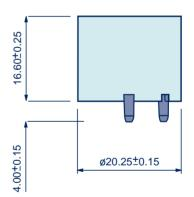
Physical Specification*

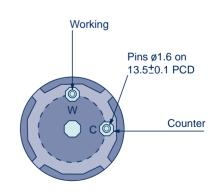
| Weight | 5g (approx) |
|--------------------|------------------------------|
| Housing Material | Noryl 110 |
| Storage Life | 6 months in sealed container |
| Storage Conditions | +10°C to +30°C |
| Orientation | Any |
| Warranty Period | Up to 60 months |

All measurements were taken at 20°C and 505 rH at 1 atmosphere pressure unless otherwise indicated. The performance data detailed in this document refer to new sensors.

With the exception of items marked * the following parameters have been verified under the UL component recognition programme.











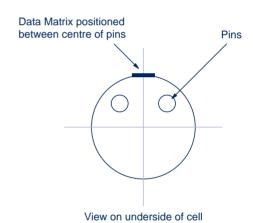
ECO-Sure® (2e)

Innovation, Quality and Expertise for Gas Detection.

Customer Specification

| Symbology | 2D Data Matrix (ECC 200) | | |
|------------------------------------|-------------------------------------|--|--|
| Format | 12x12 dot array | | |
| Dot size | 0.428mm | | |
| Dot colour | White dot on black substrate | | |
| Data contained in Data Matrix code | Date code and sensitivity | | |
| | in nA/ppm | | |
| Data contained in number | 2 digit number with | | |
| printed below Data Matrix code | sensitivity in nA/ppm | | |
| Tolerance on sensitivity data | Typically ± 5% | | |
| | Better than ± 10% | | |
| Scanning recommendations | In order to achieve a reliable read | | |
| | rate, the installation of a fixed | | |
| | scanning device is recommended. | | |
| | Typically a Matrix 2000 fixed | | |
| | scanner from www.datalogic.com | | |
| | The scanner should be set to | | |
| | dot matrix. | | |
| | A white ring light should be | | |
| | positioned above the cell to be | | |
| | scanned in preference to the | | |
| | scanners in-built light source. | | |
| | A hand held scanner can be used | | |
| | but a reduction in read rate may | | |
| | be experienced. | | |
| | | | |
| | A keyboard may be used to key | | |
| | in the 2-digit nA/ppm number | | |
| | displayed underneath the | | |
| | Data Matrix. | | |
| | | | |
| | | | |
| Part Number | 2112B3000 | | |



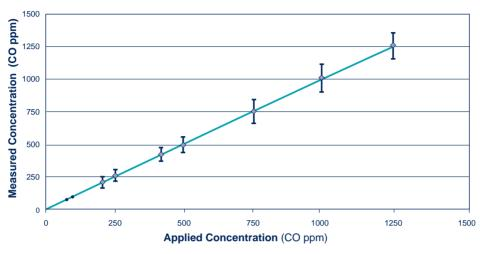




Additional Information

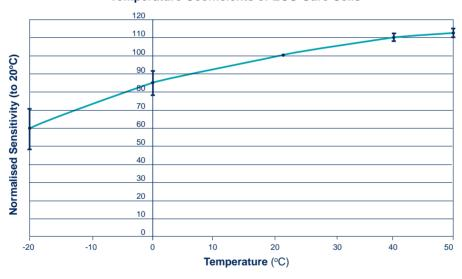
Innovation, Quality and Expertise for Gas Detection.

Linearity of ECO-Sure Cells (0 to 1250 ppm CO)



Note: Temperature coefficients and cross sensitivity are not verified under the UL component recognition programme.

Temperature Coefficients of ECO-Sure Cells



| Cross Sensitivity Table | | | | |
|-------------------------|-----------------------------|-------------------------|---------------------|--|
| Gas | Concentration Used (ppm) | Exposure Time (mins) | Reading (ppm CO) | |
| Carbon Monoxide | 100 | 5 | 100 | |
| Hydrogen Sulphide | 25 | 5 | 0 | |
| Sulfur Dioxide | 50 | 600 | <0.5 | |
| Nitrogen Dioxide | 50 | 900 | -1.0 | |
| Nitric Oxide | 50 | 5 | 8 | |
| Chlorine | 2 | 5 | 0 | |
| Hydrogen | 100 | 5 | 20 | |
| Carbon Dioxide | 5000 | 5 | 0 | |
| Ammonia | 100 | 5 | 0 | |
| Ethanol | 2000 | 30 | 5 | |
| Iso-Propanol | 200 | 120 | 0 | |
| Acetone | 1000 | 5 | 0 | |
| Acetylene | 40 | 5 | 80 | |

*Note: The figures in this table are typical values and should not be used as a basis for cross calibration. Cross sensitivities may not be linear and should not be scaled. For some cross interference, break through will occur if gas is applied for a longer time period.

The data contained in this document is intended for guidance only and it is the Clients' responsibility to perform any necessary tests to ensure correct performance of this product in specific application for which it is intended. In the interest of product improvement, Sixth Sense reserve the right to alter and amend the product and its performance without notice. As this product may be used by the Client in circumstances outside the control of Sixth Sense, we cannot give any warranty as to the accuracy of these details in any specific application.